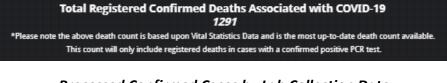


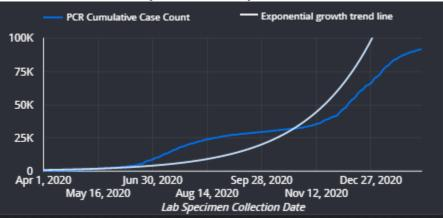
## **COVID-19** Additional Epidemiology Surveillance Update Fresno County, CA

#### Page **1** of **7**

#### -All reported numbers are preliminary and subject to change based on further investigation-

Data below represents COVID-19 cases with a confirmed status in CaIREDIE. Confirmed cases only include lab reported PCR positives that have been reviewed by the FCDPH staff. Confirmed cases do not include cases diagnosed using Antigen testing. Please note that due to not all persons with the disease being tested (or tested using PCR) and unavoidable delays in the processing of positive labs, the below counts under-represent the true burden of the disease in our community.

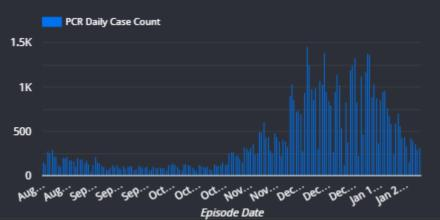




#### Processed Confirmed Cases by Lab Collection Date

(6) Lab Collection Date: Date the specimen for the PCR test was collected, only includes those cases with a positive result. Due to processing delays recent dates will be under-reported. Exponential Growth Trend: Further information on this at Exponentialgrowth-what-it-is

### Processed Confirmed Cases by Episode Date



Episode Date: Episode date is the earliest of the following dates: symptom onset date, diagnosis date, specimen collection date, test result date, date received, and date of death. It serves as the best approximation of the date of infection. However, due to delays in seeing a doctor from symptom onset, testing turn around time, test reporting, test processing, etc. episode date will always under-estimate the most recent burden of the disease. The decrease in the most recent days is most likely an artificial decrease and not a true representation of disease burden.





Additional Epidemiology Surveillance Update Fresno County, CA

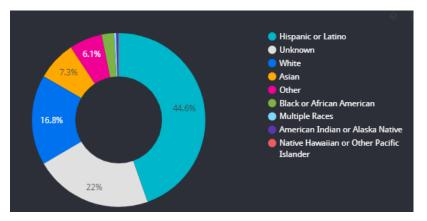
Page **2** of **7** 

#### **COVID-19 Demographic Trends**

#### Processed Confirmed Cases by Sex

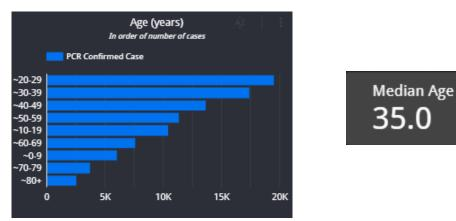


### Processed Confirmed Cases by Race/Ethnicity



Race/Ethnicity: Hispanic or Latino may include cases from any race. Other races included non-Hispanic cases or cases with unknown ethnicity.

### Processed Confirmed Cases by Age







Additional Epidemiology Surveillance Update Fresno County, CA

Page 3 of 7

### **COVID-19 Spatial Trends**

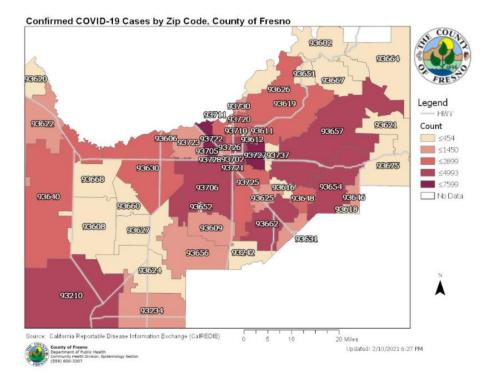
Community (over 100 cases)	PCR Confirmed Positive Cases -
Fresno	53,692
Clovis	7,385
Sanger	4,169
Selma	4,065
Coalinga	3,646
Reedley	3,259
Parlier	2,377
Kerman	2,370
Mendota	1,714
Orange Cove	1,455
Kingsburg	1,210
Firebaugh	980
Fowler	932
Huron	846
Riverdale	646
Caruthers	612
San Joaquin	458
Laton	300
Del Rey	294
Biola	145
Cantua Creek	104

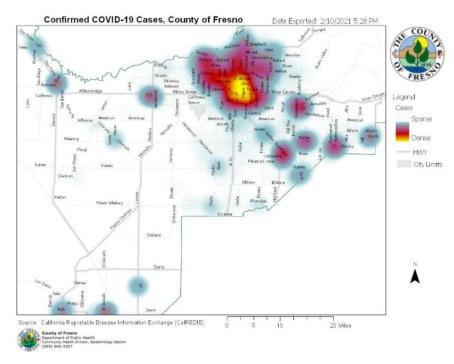




Additional Epidemiology Surveillance Update Fresno County, CA

Page 4 of 7



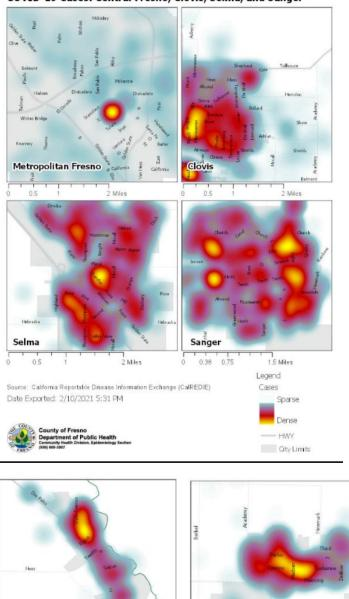






Additional Epidemiology Surveillance Update Fresno County, CA

Page 5 of 7



Parlier

0.5

2 Miles

#### COVID-19 Cases: Central Fresno, Clovis, Selma, and Sanger



Firebaugh

0.75

1.5

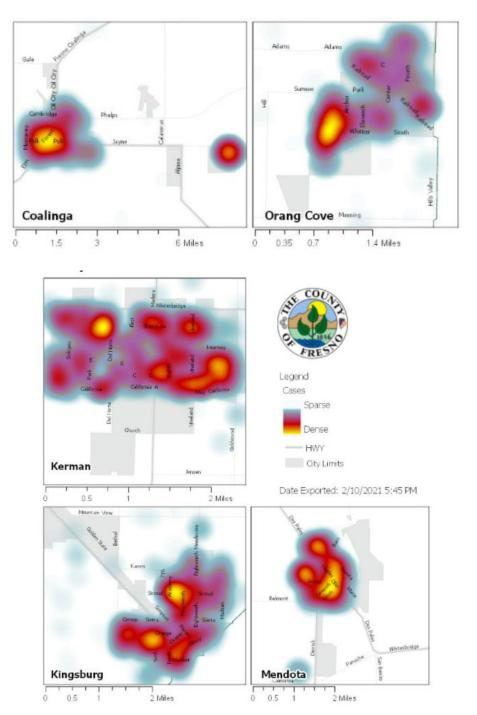
Sec.

3 Miles



Additional Epidemiology Surveillance Update Fresno County, CA

Page **6** of **7** 







Additional Epidemiology Surveillance Update Fresno County, CA

Page 7 of 7

