

Additional Epidemiology Surveillance Update Fresno County, CA

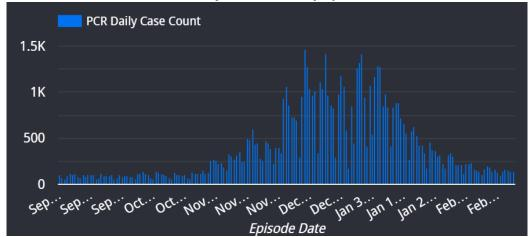
Page 1 of 6

-All reported numbers are preliminary and subject to change -

Some of the data below represents COVID-19 cases with a confirmed status in CalREDIE. Confirmed cases only include lab reported PCR positives that have been reviewed by the FCDPH staff. Confirmed cases do not include cases diagnosed using Antigen testing. Please note that due to not all persons with the disease being tested (or tested using PCR) and unavoidable delays in the processing of positive labs, the below counts under-represent the true burden of the disease in our community.

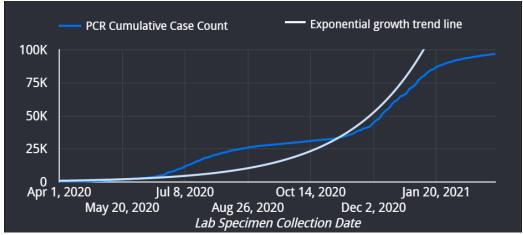
COVID-19 Confirmed Case Trends

Processed Confirmed Cases by Episode Date



Episode Date: Episode date is the earliest of the following dates: symptom onset date, diagnosis date, specimen collection date, test result date, date received, and date of death. It serves as the best approximation of the date of infection. However, due to delays in seeing a doctor from symptom onset, testing turn around time, test reporting, test processing, etc. episode date will always under-estimate the most recent burden of the disease. The decrease in the most recent days is most likely an artificial decrease and not a true representation of disease burden.

Processed Confirmed Cases by Lab Collection Date



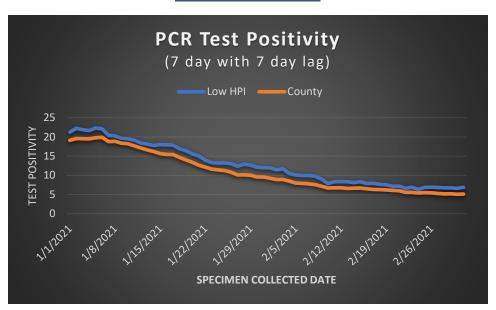
Lab Collection Date: Date the specimen for the PCR test was collected, only includes those cases with a positive result. Due to processing delays recent dates will be under-reported. Exponential Growth Trend: Further information on this at <u>Exponential-growth-what-it-is</u>

Department of Public Health |
Epidemiology Program

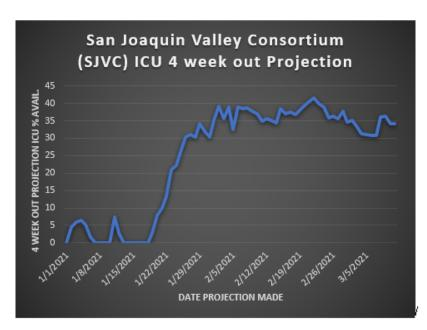
Additional Epidemiology Surveillance Update Fresno County, CA

Page 2 of 6

COVID-19 PCR Testing



ICU Availability



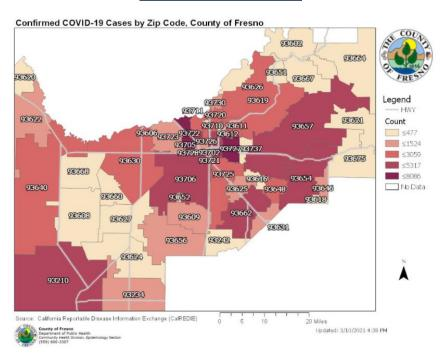
Projected (4-weeks out) ICU beds (excl. NICU and PICU; occupied surge ICU in denom) at hospitals with an ED: % available. Data Source: Data, Investigations, Surveillance, Clinical Outbreak (DISCO) Response, Modeling Unit



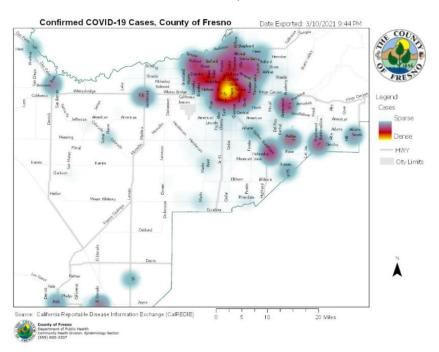
Additional Epidemiology Surveillance Update Fresno County, CA

Page 3 of 6

COVID-19 Spatial Trends



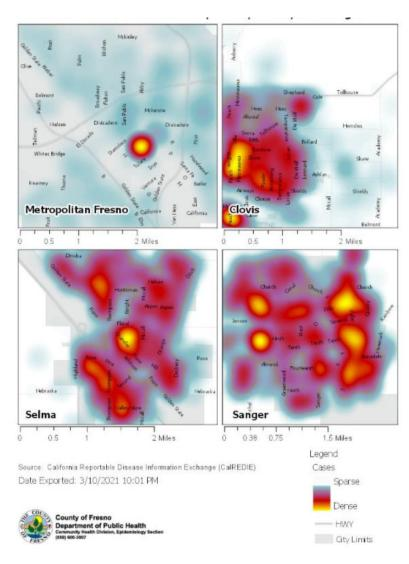
Heat Maps

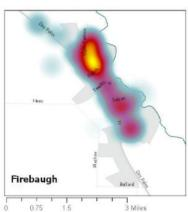




Additional Epidemiology Surveillance Update Fresno County, CA

Page 4 of 6

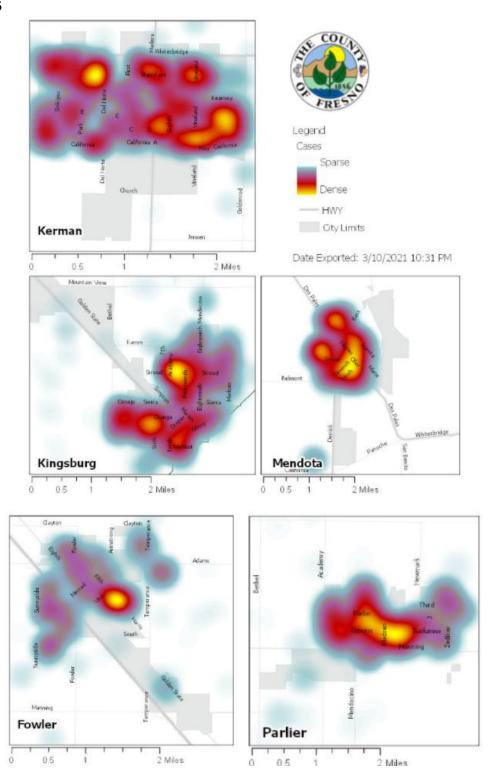






Additional Epidemiology Surveillance Update Fresno County, CA

Page **5** of **6**







Additional Epidemiology Surveillance Update Fresno County, CA

Page **6** of **6**

