

Additional Epidemiology
Surveillance Update: COVID-19
Deaths
Fresno County, CA

-All reported numbers are preliminary and subject to change based on further investigation-

If the cause of death is known to be unrelated to COVID-19, the death would not be in the below counts regardless positive status

Confirmed COVID-19 Associated Death

Section 1 includes COVID-19 associated deaths among Confirmed cases (requires a COVID-19 PCR positive test).

COVID-19 Associated Deaths Among Confirmed COVID-19 Cases by Age, Fresno County

1100110 0001111,		
AGE (years)	Number of deaths ¹	% of total COVID-19 deaths
0-19	1	0.05
20-29	12	0.6
30 - 39	54	2.6
40 - 49	125	6.1
50 - 59	237	11.6
60 - 69	447	21.9
70 - 79	491	24.1
80+	671	32.9

¹This number represents deaths with a registered death certificate and in a confirmed COVID-19 cases. A confirmed COVID-19 cases requires detection of SARS-CoV-2 RNA in a clinical specimen using a molecular amplification detection test.

COVID-19 Associated Deaths Among Confirmed COVID-19 Cases by Sex & Age, Fresno County

	Number of	% of deaths under
Sex ² Female Male	deaths ¹	50 years of age ³
Female	838	7.9
Male	1187	10.6

¹This number represents deaths with a registered death certificate and in a confirmed COVID-19 cases. A confirmed COVID-19 cases requires detection of SARS-CoV-2 RNA in a clinical specimen using a molecular amplification detection test. ² Based on Sex listed in CalREDIE. Other categories excluded due to low counts for confidentiality reasons. Unknowns excluded. 3 Formula: Deaths in those under 50 / Total deaths *100





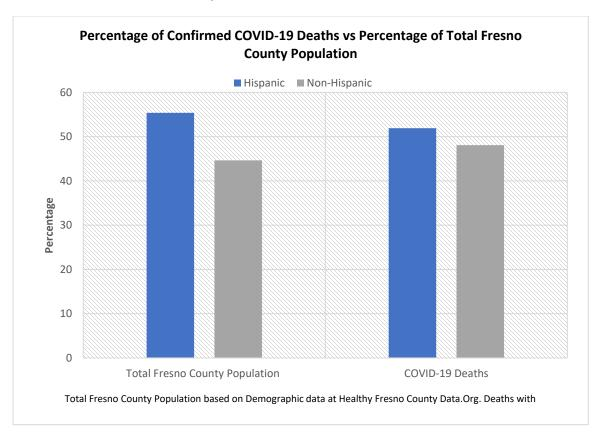
Additional Epidemiology Surveillance Update: COVID-19 Deaths Fresno County, CA

COVID-19 Associated Deaths Among
Confirmed COVID-19 Cases by Race/Ethnicity

& Age, Fresno County

& Age, Fresho County		
Race/Ethnicity ¹	Number of deaths ²	% of deaths under 50 years of age ³
Asian	184	11.4
Black	85	5.9
Hispanic	1027	11.5
White	630	3.5
Other/Unknown ⁴	112	23.2

¹ Based on Race/Ethnicity listed in CalREDIE. ²This number represents deaths with a registered death certificate and in a confirmed COVID-19 cases. A confirmed COVID-19 cases requires detection of SARS-CoV-2 RNA in a clinical specimen using a molecular amplification detection test. ³Other/Unknown includes deaths with unknown Race/Ethnicity or Race/Ethnicity groups with <15 deaths. ³ Formula: Deaths in those under 50 / Total deaths *100







Additional Epidemiology Surveillance Update: COVID-19 Deaths Fresno County, CA

-All reported numbers are preliminary and subject to change based on further investigation-

If the cause of death is known to be unrelated to COVID-19, the death would not be in the below counts regardless positive status

Probable COVID-19 Associated Death

Section 2 includes Probable COVID-19 associted deaths: death in an Antigen positive case or COVID-19 listed on the Death Certificate with no confirmatory testing.

Probable COVID-19 Associated Deaths by Age, Fresno County

Deaths by Age, i reship county		
	Number of	% of total COVID-19
AGE (years)	deaths ¹	deaths
0-19	0	0.00
20-29	1	0.9
30 - 39	4	3.7
40 - 49	4	3.7
50 - 59	18	16.7
60 - 69	21	19.4
70 - 79	19	17.6
80+	41	38.0

¹This number represents deaths with a registered death certificate and in a probable COVID-19 cases.

Probable COVID-19 Associated Deaths by Sex & Age, Fresno County

	Number of	% of deaths under 50 years
Sex ²	deaths ¹	of age
Female	49	2.0
Male	54	14.8

¹ This number represents deaths with a registered death certificate and in a probable COVID-19 cases.



² Based on Sex listed in CalREDIE. Other categories excluded due to low counts for confidentiality reasons. Unknowns excluded.

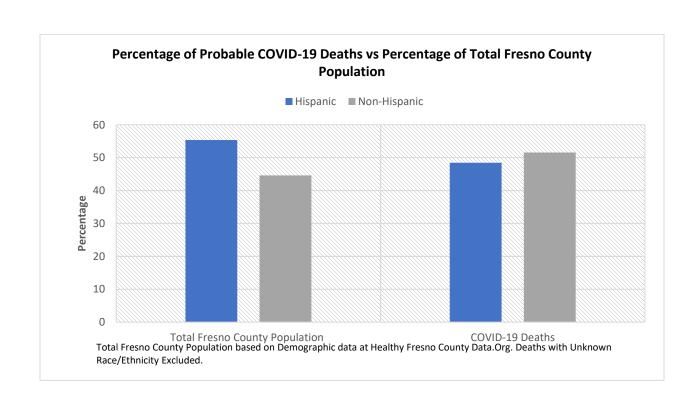


Additional Epidemiology Surveillance Update: COVID-19 Deaths Fresno County, CA

Probable COVID-19 Associated Deaths by Race/Ethnicity & Age, Fresno County

Race/Ethnicity ¹	Number of deaths ²	% of deaths under 50 years of age
Asian	7	14.3
Black	3	0.0
Hispanic	47	10.6
White	36	2.8
Other/Unknown ⁴	15	13.3

¹ Based on Race/Ethnicity listed in CalREDIE. ²This number represents deaths with a registered death certificate and in a probable COVID-19 cases.

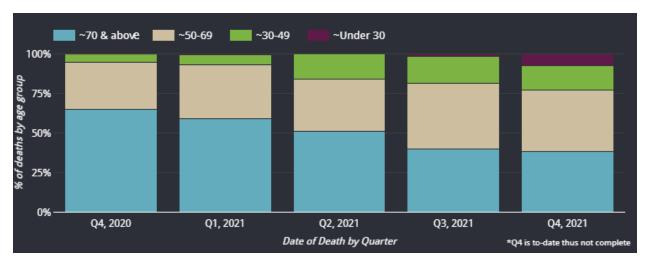


-All reported numbers are preliminary and subject to change based on further investigation-

If the cause of death is known to be unrelated to COVID-19, the death would not be in the below counts regardless positive status

Time Trends (Confirmed and Probable COVID-19 Associated Deaths)

Age Distribution of COVID-19 Associate Deaths per Yearly Quarter







Additional Epidemiology Surveillance Update: COVID-19 Deaths Fresno County, CA

-All reported numbers are preliminary and subject to change based on further investigation-Confirmed Deaths among Fully Vaccinated

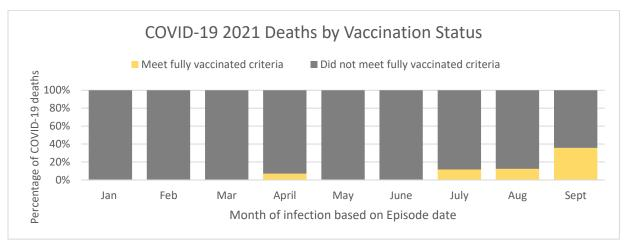
Data from CDPH, conducted by matching Immunization records to Case records.

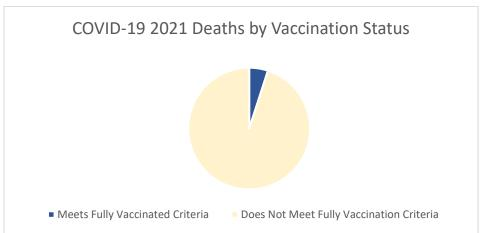
Fully vaccinated (Post-Vaccinated Case):

To be included in this list the following need to be true

- 1 dose in a 1 dose series (J&J) or 2 doses of 2 dose series (Moderna & Pfizer)

 AND
- ≥14 days between final vaccination dose and estimated disease onset date (e.g. episode date)





For data on high risk co-morbidities potentially associated with COVID-19 please go to CDC People with Certain
Medical Condition Page and the CDC Data Page

