

Additional Epidemiology Surveillance Update: COVID-19 Deaths Fresno County, CA

-All reported numbers are preliminary and subject to change based on further investigation-

If the cause of death is known to be unrelated to COVID-19, the death would not be in the below counts regardless positive status

Confirmed COVID-19 Associated Death

Section 1 includes COVID-19 associated deaths among Confirmed cases (requires a COVID-19 PCR positive test).

COVID-19 Associated Deaths Among Confirmed COVID-19 Cases by Age, Fresno County

	Number of	% of total COVID-19
AGE (years)	deaths ¹	deaths
0-19	1	0.05
20-29	14	0.7
30 - 39	55	2.6
40 - 49	131	6.2
50 - 59	251	11.9
60 - 69	462	21.9
70 - 79	505	24.0
80+	686	32.6

¹This number represents deaths with a registered death certificate and in a confirmed COVID-19 cases. A confirmed COVID-19 cases requires detection of SARS-CoV-2 RNA in a clinical specimen using a molecular amplification detection test.

COVID-19 Associated Deaths Among Confirmed COVID-19 Cases by Sex & Age, Fresno County

	Number of	% of deaths under
Sex ²	deaths ¹	50 years of age ³
Female	873	8.1
Male	1219	10.7

¹ This number represents deaths with a registered death certificate and in a confirmed COVID-19 cases. A confirmed COVID-19 cases requires detection of SARS-CoV-2 RNA in a clinical specimen using a molecular amplification detection test. ² Based on Sex listed in CalREDIE. Other categories excluded due to low counts for confidentiality reasons. Unknowns excluded. 3 Formula: Deaths in those under 50 / Total deaths *100





Additional Epidemiology Surveillance Update: COVID-19 Deaths

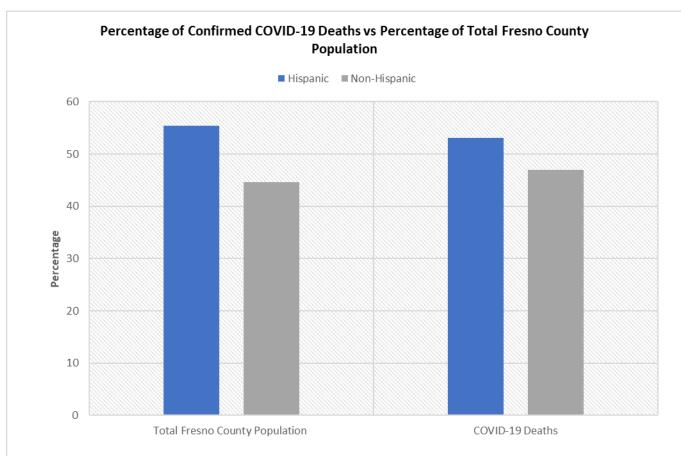
Fresno County, CA

COVID-19 Associated Deaths Among
Confirmed COVID-19 Cases by Race/Ethnicity

& Age, Fresno County

a Age, rresno county			
Race/Ethnicity ¹	Number of deaths ²	% of deaths under 50 years of age ³	
Asian	192	10.9	
Black	92	7.6	
Hispanic	1080	11.9	
White	635	3.3	
Other/Unknown⁴	106	21.7	

¹ Based on Race/Ethnicity listed in CalREDIE. ²This number represents deaths with a registered death certificate and in a confirmed COVID-19 cases. A confirmed COVID-19 cases requires detection of SARS-CoV-2 RNA in a clinical specimen using a molecular amplification detection test. ³Other/Unknown includes deaths with unknown Race/Ethnicity or Race/Ethnicity groups with <15 deaths. ³ Formula: Deaths in those under 50 / Total deaths *100



Total Fresno County Population based on Demographic data at Healthy Fresno County Data.Org. Deaths with Unknown Race/Ethnicity Excluded.



Additional Epidemiology Surveillance Update: COVID-19 Deaths Fresno County, CA

-All reported numbers are preliminary and subject to change based on further investigation-

If the cause of death is known to be unrelated to COVID-19, the death would not be in the below counts regardless positive status

Probable COVID-19 Associated Death

Section 2 includes Probable COVID-19 associted deaths: death in an Antigen positive case or COVID-19 listed on the Death Certificate with no confirmatory testing.

Probable COVID-19 Associated Deaths by Age, Fresno County

Deaths by Age, Heshio county			
	Number of	% of total COVID-19	
AGE (years)	deaths ¹	deaths	
0-19	0	0.00	
20-29	1	0.9	
30 - 39	4	3.5	
40 - 49	5	4.4	
50 - 59	19	16.7	
60 - 69	23	20.2	
70 - 79	20	17.5	
80+	42	36.8	

¹This number represents deaths with a registered death certificate and in a probable COVID-19 cases.

Probable COVID-19 Associated Deaths by Sex & Age, Fresno County

	Number of	% of deaths under 50
Sex ²	deaths ¹	years of age
Female	50	2.0
Male	59	15.3

¹This number represents deaths with a registered death certificate and in a probable COVID-19 cases. ² Based on Sex listed in CalREDIE. Other categories excluded due to low counts for confidentiality reasons. Unknowns excluded.



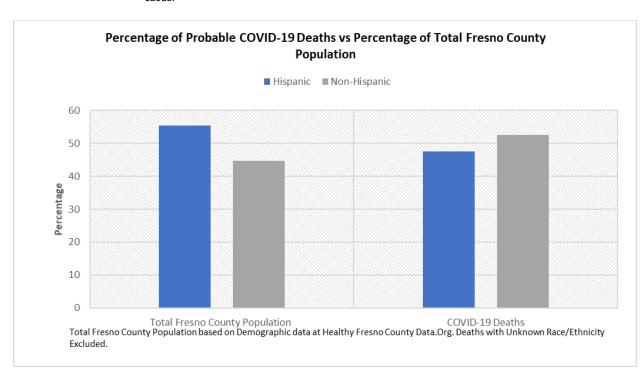


Additional Epidemiology Surveillance Update: COVID-19 Deaths Fresno County, CA

Probable COVID-19 Associated Deaths by Race/Ethnicity & Age, Fresno County

Race/Ethnicity ¹	Number of deaths ²	% of deaths under 50 years of age
Asian	7	14.3
Black	4	0.0
Hispanic	48	10.4
White	38	2.6
Other/Unknown ⁴	17	17.6

¹ Based on Race/Ethnicity listed in CalREDIE. ²This number represents deaths with a registered death certificate and in a probable COVID-19 cases.





Additional Epidemiology Surveillance Update: COVID-19 Deaths Fresno County, CA

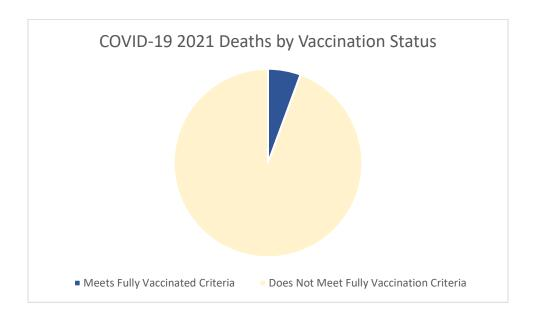
-All reported numbers are preliminary and subject to change based on further investigation-Confirmed Deaths among Fully Vaccinated

Data from CDPH, conducted by matching Immunization records to Case records.

Fully vaccinated (Post-Vaccinated Case):

To be included in this list the following need to be true

- 1 dose in a 1 dose series (J&J) or 2 doses of 2 dose series (Moderna & Pfizer)
 - AND
- ≥14 days between final vaccination dose and estimated disease onset date (e.g. episode date)



For data on high risk co-morbidities potentially associated with COVID-19 please go to <u>CDC People with Certain Medical Condition Page</u> and the <u>CDC Data Page</u>

