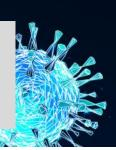


-All reported numbers are preliminary and subject to change based on further investigation-

If the cause of death is known to be unrelated to COVID-19, the death would not be in the below counts regardless positive status



COVID-19

Additional Epidemiology
Surveillance Update: COVID-19
Deaths

Fresno County, CA

Confirmed COVID-19 Associated Death

Section 1 includes COVID-19 associated deaths among Confirmed cases (requires a COVID-19 PCR positive test).

COVID-19 Associated Deaths Among Confirmed COVID-19 Cases by Age, Fresno County

by Age, ites	one county			
AGE (years)	Number of deaths ¹	% of total COVID-19 deaths	% of 2020 COVID-19 deaths	% of 2021 COVID-19 deaths
0-19	2	0	0	0
20-29	21	1	1	1
30 - 39	62	3	2	3
40 - 49	144	6	5	7
50 - 59	281	12	11	13
60 - 69	494	22	20	23
70 - 79	546	24	25	24
80+	726	32	37	28

¹This number represents deaths with a registered death certificate and in a confirmed COVID-19 cases. A confirmed COVID-19 cases requires detection of SARS-CoV-2 RNA in a clinical specimen using a molecular amplification detection test.

COVID-19 Associated Deaths Among Confirmed COVID-19 Cases by Race/Ethnicity & Age. Fresno County

a rige, i resire county			
Race/Ethnicity ¹	Number of deaths ²	% of deaths under 50 years of age ³	
Asian	212	11.8	
Black	102	7.8	
Hispanic	1135	12.7	
White	695	3.5	
Other/Unknown ⁴	132	21.2	

¹ Based on Race/Ethnicity listed in CalREDIE. ²This number represents deaths with a registered death certificate and in a confirmed COVID-19 cases. A confirmed COVID-19 cases requires detection of SARS-CoV-2 RNA in a clinical specimen using a molecular amplification detection test. ³Other/Unknown includes deaths with unknown Race/Ethnicity or Race/Ethnicity groups with <15 deaths. ⁴Formula: Deaths in those under 50 / Total deaths *100

COVID-19 Associated Deaths Among Confirmed COVID-19 Cases by Sex & Age, Fresno County

	Number of	% of deaths under
Sex ²	deaths ¹	50 years of age ³
Female	957	8.8
Male	1306	11.1

¹ This number represents deaths with a registered death certificate and in a confirmed COVID-19 cases. A confirmed COVID-19 cases. A confirmed COVID-19 cases requires detection of SARS-COV-2 RNA in a clinical specimen using a molecular amplification detection test. ² Based on Sex listed in CalREDIE. Other categories excluded due to low counts for confidentiality reasons. Unknowns excluded. 3 Formula: Deaths in those under 50 / Total deaths *100





-All reported numbers are preliminary and subject to change based on further investigation-

If the cause of death is known to be unrelated to COVID-19, the death would not be in the below counts regardless positive status



COVID-19

Additional Epidemiology Surveillance Update: COVID-19 Deaths Fresno County, CA

Probable COVID-19 Associated Death

Section 2 includes Probable COVID-19 associted deaths: death in an Antigen positive case or COVID-19 listed on the Death Certificate with no confirmatory testing.

Probable COVID-19 Associated Deaths by Age, Fresno County

			, , ,	
	Number of	% of total COVID-19	% of 2020 COVID-19	% of 2021 COVID-19
AGE (years)	deaths ¹	deaths	deaths	deaths
0-19	0	0	0	0
20-29	1	1	0	1
30 - 39	4	3	2	4
40 - 49	5	4	4	4
50 - 59	19	16	17	15
60 - 69	24	20	17	22
70 - 79	21	18	15	19
80+	45	38	46	32

¹This number represents deaths with a registered death certificate and in a probable COVID-19 cases.

Probable COVID-19 Associated Deaths by Race/Ethnicity & Age, Fresno County

Race/Ethnicity ¹	Number of deaths ²	% of deaths under 50 years of age
Hispanic	50	10.0
White	38	2.6
Other/Unknown ³	31	12.9

¹ Based on Race/Ethnicity listed in CalREDIE. ²This number represents deaths with a registered death certificate and in a probable COVID-19 cases. ³Other/Unknown includes deaths with unknown Race/Ethnicity or Race/Ethnicity groups with <15 deaths.

Probable COVID-19 Associated Deaths by Sex & Age, Fresno County

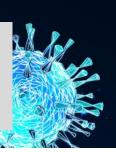
	Number of	% of deaths under 50 years
Sex ²	deaths ¹	of age
Female	54	1.9
Male	60	15.0

¹This number represents deaths with a registered death certificate and in a probable COVID-19 cases.



² Based on Sex listed in CalREDIE. Other categories excluded due to low counts for confidentiality reasons. Unknowns excluded.





COVID-19

Additional Epidemiology Surveillance Update: COVID-19 Deaths Fresno County, CA

Confirmed Deaths among Fully Vaccinated

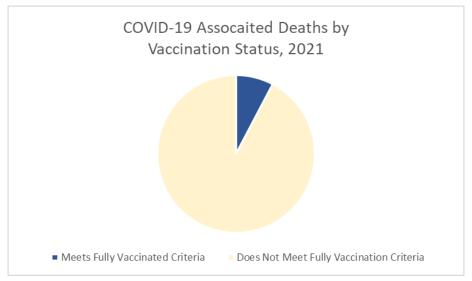
Data from CDPH, conducted by matching Immunization records to Case records.

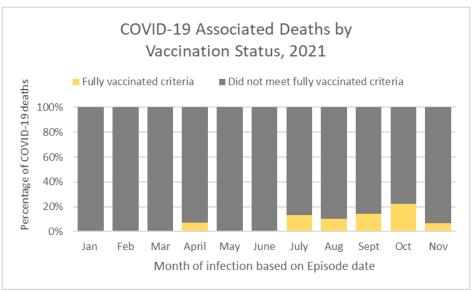
Fully vaccinated (Post-Vaccinated Case):

To be included in this list the following need to be true

- 1 dose in a 1 dose series (J&J) or 2 doses of 2 dose series (Moderna & Pfizer)

 AND
- ≥14 days between final vaccination dose and estimated disease onset date (e.g. episode date)





For data on high risk co-morbidities potentially associated with COVID-19 please go to CDC People with Certain Medical Condition Page and the CDC Data Page

