


-All reported numbers are preliminary and subject to change based on further investigation-If the cause of death is known to be unrelated to COVID-19, the death would not be in the below counts regardless positive status



# COVID-19

Additional Epidemiology Surveillance Update: COVID-19 Deaths Fresno County, CA

#### **Confirmed COVID-19 Associated Death**

Section 1 includes COVID-19 associated deaths among Confirmed cases (requires a COVID-19 PCR positive test).

#### COVID-19 Associated Deaths Among Confirmed COVID-19 Cases by Age, Fresno County

-		% of total	% of 2020	% of 2021
AGE (years)	Number of deaths <sup>1</sup>	COVID-19 deaths	COVID-19 deaths	COVID-19 deaths
0-19	2	0	0	0
20-29	22	1	1	1
30 - 39	68	3	2	4
40 - 49	149	6	5	7
50 - 59	291	12	11	13
60 - 69	525	22	20	24
70 - 79	562	24	25	23
80+	740	31	37	28

<sup>1</sup>This number represents deaths with a registered death certificate and in a confirmed COVID-19 cases. A confirmed COVID-19 cases requires detection of SARS-CoV-2 RNA in a clinical specimen using a molecular amplification detection test.

#### COVID-19 Associated Deaths Among Confirmed COVID-19 Cases by Race/Ethnicity & Age, Fresno County

Race/Ethnicity <sup>1</sup>	Number of deaths <sup>2</sup>	% of deaths under 50 years of age <sup>3</sup>
Asian	217	11.5
Black	106	9.4
Hispanic	1161	13.1
White	730	3.4
Other/Unknown <sup>4</sup>	145	20.0

<sup>1</sup> Based on Race/Ethnicity listed in <u>CaIREDIE</u>. <sup>2</sup>This number represents deaths with a registered death certificate and in a confirmed COVID-19 cases. A confirmed COVID-19 cases requires detection of SARS-CoV-2 RNA in a clinical specimen using a molecular amplification detection test. <sup>3</sup>Other/Unknown includes deaths with unknown Race/Ethnicity or Race/Ethnicity groups with <15 deaths. <sup>4</sup> Formula: Deaths in those under 50 / Total deaths \*100

## COVID-19 Associated Deaths Among Confirmed COVID-19 Cases by Sex & Age, Fresno County

	Number of	% of deaths under 50 years
Sex <sup>2</sup>	deaths1	of age <sup>3</sup>
Female	996	8.8
Male	1349	11.3

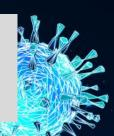
<sup>1</sup>This number represents deaths with a registered death certificate and in a confirmed COVID-19 cases. A confirmed COVID-19 cases requires detection of SARS-COV-2 RNA in a clinical specimen using a molecular amplification detection test.<sup>2</sup> Based on Sex listed in <u>CaIREDIE</u>. Other categories excluded due to low counts for confidentiality reasons. Unknowns excluded. 3 Formula: Deaths in those under 50 / Total deaths \*100





-All reported numbers are preliminary and subject to change based on further investigation-If the cause of death is known to be unrelated to COVID-19, the death would not be in the below

counts regardless positive status



**COVID-19** Additional Epidemiology Surveillance Update: COVID-19

Deaths Fresno County, CA

#### Probable COVID-19 Associated Death

Section 2 includes Probable COVID-19 associted deaths: death in an Antigen positive case or COVID-19 listed on the Death Certificate with no confirmatory testing.

AGE (years)	Number of deaths <sup>1</sup>	% of total COVID-19 deaths	% of 2020 COVID-19 deaths	% of 2021 COVID-19 deaths
0-19	0	0	0	0
20-29	1	1	0	1
30 - 39	4	3	2	4
40 - 49	5	4	4	4
50 - 59	20	16	17	16
60 - 69	25	20	17	23
70 - 79	22	18	15	20
80+	45	37	46	31

#### Probable COVID-19 Associated Deaths by Age, Fresno County

<sup>1</sup>This number represents deaths with a registered death certificate and in a probable COVID-19 cases.

# Probable COVID-19 Associated Deaths by Sex & Age, Fresno County

	Number	% of deaths
	of	under 50
Sex <sup>2</sup>	deaths <sup>1</sup>	years of age
Female	56	1.8
Male	61	14.8

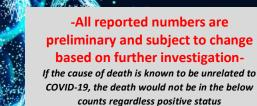
<sup>1</sup>This number represents deaths with a registered death certificate and in a probable COVID-19 cases. <sup>2</sup> Based on Sex listed in CalREDIE. Other categories excluded due to low counts for confidentiality reasons. Unknowns excluded.

### Probable COVID-19 Associated Deaths by Race/Ethnicity & Age, Fresno County

Race/Ethnicity <sup>1</sup>	Number of deaths <sup>2</sup>	% of deaths under 50 years of age
Hispanic	51	9.8
White	40	2.5
Other/Unknown <sup>3</sup>	31	12.9

<sup>1</sup> Based on Race/Ethnicity listed in <u>CaIREDIE</u>. <sup>2</sup>This number represents deaths with a registered death certificate and in a probable COVID-19 cases. <sup>3</sup>Other/Unknown includes deaths with unknown Race/Ethnicity or Race/Ethnicity groups with <15 deaths.







COVID-19

Additional Epidemiology Surveillance Update: COVID-19 Deaths Fresno County, CA

#### **Confirmed Deaths among Fully Vaccinated**

Data from CDPH, conducted by matching Immunization records to Case records.

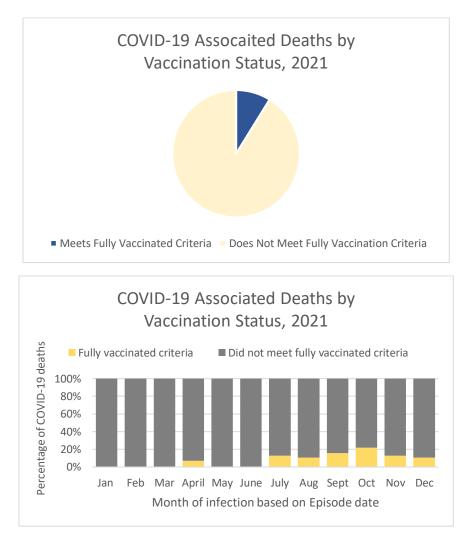
#### Fully vaccinated (Post-Vaccinated Case):

To be included in this list the following need to be true

• 1 dose in a 1 dose series (J&J) or 2 doses of 2 dose series (Moderna & Pfizer)

AND

• ≥14 days between final vaccination dose and estimated disease onset date (e.g. episode date)



For data on high risk co-morbidities potentially associated with COVID-19 please go to <u>CDC People with Certain</u> <u>Medical Condition Page</u> and the <u>CDC Data Page</u>

