

-All reported numbers are preliminary and subject to change based on further investigation-

If the cause of death is known to be unrelated to COVID-19, the death would not be in the below counts regardless positive status



COVID-19

Additional Epidemiology
Surveillance Update: COVID-19
Deaths

Fresno County, CA

Confirmed COVID-19 Associated Death

Section 1 includes COVID-19 associated deaths among Confirmed cases (requires a COVID-19 PCR positive test).

COVID-19 Associated Deaths Among Confirmed COVID-19 Cases by Age, Fresno County

Treshe county					
AGE (years)	Number of deaths ¹	% of total COVID-19 deaths	% of 2020 COVID-19 deaths	% of 2021 COVID-19 deaths	% of 2022 COVID-19 deaths
0-19	4	0	0	0	1
20-29	25	1	1	1	1
30 - 39	74	3	2	4	2
40 - 49	166	6	5	7	4
50 - 59	337	12	11	13	13
60 - 69	596	22	20	24	20
70 - 79	670	25	25	23	31
80+	839	31	37	27	28

¹This number represents deaths with a registered death certificate and in a confirmed COVID-19 cases. A confirmed COVID-19 cases requires detection of SARS-CoV-2 RNA in a clinical specimen using a molecular amplification detection test.

COVID-19 Associated Deaths Among Confirmed COVID-19 Cases by Race/Ethnicity & Age, Fresno County

Race/Ethnicity & Age, Fresho County					
Race/Ethnicity ¹	Number of deaths ²	% of deaths under 50 years of age ³			
Asian	260	11.2			
Black	122	8.2			
Hispanic	1375	13.8			
White	872	3.2			
Native Americans	22	9.1			
Mixed Races	23	17.4			
Other/Unknown ⁴	37	13.5			

¹ Based on Race/Ethnicity listed in CalREDIE. ²This number represents deaths with a registered death certificate and in a confirmed COVID-19 cases. A confirmed COVID-19 cases requires detection of SARS-CoV-2 RNA in a clinical specimen using a molecular amplification detection test. ³Other/Unknown includes deaths with unknown Race/Ethnicity or Race/Ethnicity groups with <15 deaths. ⁴Formula: Deaths in those under 50 / Total deaths [‡]100

COVID-19 Associated Deaths Among Confirmed COVID-19 Cases by Gender & Age, Fresno County

	Number	% of deaths
	of	under 50 years
Gender ²	deaths1	of age ³
Female	1160	8.6
Male	1537	11.0

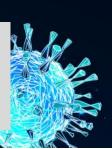
¹This number represents deaths with a registered death certificate and in a confirmed COVID-19 cases. A confirmed COVID-19 cases requires detection of SARS-CoV-2 RNA in a clinical specimen using a molecular amplification detection test.² Based on Gender listed in CalREDIE. Trans included in Gender they associated with. Other categories excluded due to low counts for confidentiality reasons. Unknowns excluded. ³ Formula: Deaths in those under 50 / Total deaths *100





-All reported numbers are preliminary and subject to change based on further investigation-

If the cause of death is known to be unrelated to COVID-19, the death would not be in the below counts regardless positive status



COVID-19

Additional Epidemiology Surveillance Update: COVID-19 Deaths

Fresno County, CA

Probable COVID-19 Associated Death

Section 2 includes Probable COVID-19 associted deaths: death in an Antigen positive case or COVID-19 listed on the Death Certificate with no confirmatory testing.

Probable COVID-19 Associated Deaths by Age, Fresno County

AGE (years)	Number of deaths ¹	% of total COVID-19 deaths	% of 2020 COVID-19 deaths	% of 2021 COVID-19 deaths	% of 2022 COVID-19 deaths
0-19	0	0	0	0	0
20-29	1	1	0	1	0
30 - 39	6	3	4	5	0
40 - 49	7	4	4	5	2
50 - 59	23	13	16	14	7
60 - 69	39	22	16	25	23
70 - 79	39	22	16	22	30
80+	61	35	45	27	37

¹This number represents deaths with a registered death certificate and in a probable COVID-19 cases.

Probable COVID-19 Associated Deaths by Race/Ethnicity & Age, Fresno County

Race, Ethinetty & Age, 11cono country				
Race/Ethnicity ¹	Number of deaths ²	% of deaths under 50 years of age		
Hispanic	66	12.1		
White	68	2.9		
Other/Unknown ³	42	9.5		

¹ Based on Race/Ethnicity listed in CalREDIE. ²This number represents deaths with a registered death certificate and in a probable COVID-19 cases. ³Other/Unknown includes deaths with unknown Race/Ethnicity or Race/Ethnicity groups with <15 deaths

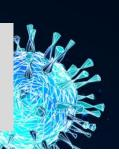
Probable COVID-19 Associated Deaths by Gender & Age, Fresno County

	Number	% of deaths
	of	under 50
Gender ²	deaths ¹	years of age
Female	80	5.0
Male	91	11.0

¹This number represents deaths with a registered death certificate and in a probable COVID-19 cases. ² Based on Gender listed in CalREDIE. Trans included in Gender they associated with. Other categories excluded due to low counts for confidentiality reasons. Unknowns excluded.







COVID-19

Additional Epidemiology Surveillance Update: COVID-19 Deaths Fresno County, CA

Confirmed Deaths among Fully Vaccinated

Data from CDPH, conducted by matching Immunization records to Case records.

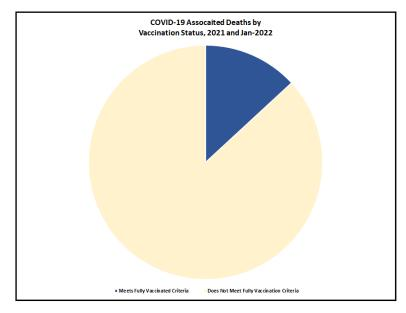
Disclaimer: the report has been updated due to data becoming available (6/10/2022)

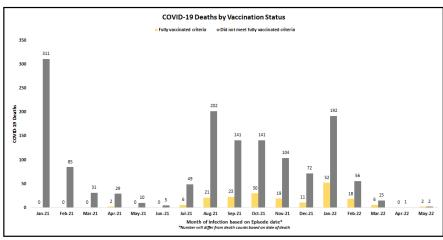
Fully vaccinated (Post-Vaccinated Case):

To be included in this list the following need to be true

- 1 dose in a 1 dose series (J&J) or 2 doses of 2 dose series (Moderna & Pfizer)

 AND
- ≥14 days between final vaccination dose and estimated disease onset date (e.g. episode date)





For data on high risk co-morbidities potentially associated with COVID-19 please go to CDC People with Certain
Medical Condition Page and the CDC Data Page

