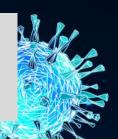


-All reported numbers are preliminary and subject to change based on further investigation-If the cause of death is known to be unrelated to COVID-19, the death would not be in the below counts regardless positive status



COVID-19 Additional Epidemiology Surveillance Update: COVID-19 Deaths Fresno County, CA

Confirmed COVID-19 Associated Death

Section 1 includes COVID-19 associated deaths among Confirmed cases (requires a COVID-19 PCR positive test).

COVID-19 Associated Deaths Among Confirmed COVID-19 Cases by Age, Fresno County

		% of total	% of 2020	% of 2021	% of 2022
AGE (years)	Number of deaths ¹	COVID-19 deaths	COVID-19 deaths	COVID-19 deaths	COVID-19 deaths
0-19	4	0	0	0	1
20-29	25	1	1	1	1
30 - 39	75	3	2	3	2
40 - 49	169	6	5	7	4
50 - 59	343	12	11	13	12
60 - 69	602	22	20	24	18
70 - 79	684	25	24	23	30
80+	878	32	37	28	33

¹This number represents deaths with a registered death certificate and in a confirmed COVID-19 cases. A confirmed COVID-19 cases requires detection of SARS-CoV-2 RNA in a clinical specimen using a molecular amplification detection test.

COVID-19 Associated Deaths Among Confirmed COVID-19 Cases by Race/Ethnicity & Age, Fresno County

Race, Etimicity & Age, Tresho county				
Race/Ethnicity ¹	Number of deaths ²	% of deaths under 50 vears of		
	ucatilis	age ³		
Asian	262	11.1		
Black	124	8.1		
Hispanic	1404	13.7		
White	902	3.2		
Native Americans	21	9.5		
Mixed Races	26	15.4		
Other/Unknown⁴	41	12.2		

¹ Based on Race/Ethnicity listed in CalREDIE. ²This number represents deaths with a registered death certificate and in a confirmed COVID-19 cases. A confirmed COVID-19 cases requires detection of SARS-COV-2 RNA in a clinical specimen using a molecular amplification detection test. ³Other/Unknown includes deaths with unknown Race/Ethnicity or Race/Ethnicity groups with <15 deaths. ⁴Formula: Deaths in those under 50 / Total deaths *100

COVID-19 Associated Deaths Among Confirmed COVID-19 Cases by Gender & Age, Fresno County

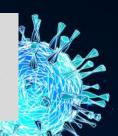
	Number	% of deaths under 50 years
Gender ²	deaths ¹	of age ³
Female	1190	8.6
Male	1574	10.9

¹This number represents deaths with a registered death certificate and in a confirmed COVID-19 cases. A confirmed COVID-19 cases requires detection of SARS-CoV-2 RNA in a clinical specimen using a molecular amplification detection test.² Based on Gender listed in CaIREDIE. Trans included in Gender they associated with. Other categories excluded due to low counts for confidentiality reasons. Unknowns excluded. ³ Formula: Deaths in those under 50 / Total deaths *100





-All reported numbers are preliminary and subject to change based on further investigation-If the cause of death is known to be unrelated to COVID-19, the death would not be in the below counts regardless positive status



COVID-19 Additional Epidemiology Surveillance Update: COVID-19 Deaths

Fresno County, CA

Probable COVID-19 Associated Death

Section 2 includes Probable COVID-19 associted deaths: death in an Antigen positive case or COVID-19 listed on the Death Certificate with no confirmatory testing.

County					
AGE (years)	Number of deaths ¹	% of total COVID-19 deaths	% of 2020 COVID-19 deaths	% of 2021 COVID-19 deaths	% of 2022 COVID-19 deaths
0-19	0	0	0	0	0
20-29	1	1	0	1	0
30 - 39	6	3	4	5	0
40 - 49	7	4	4	5	2
50 - 59	21	11	12	15	5
60 - 69	40	22	16	26	19
70 - 79	42	23	16	21	29
80+	69	37	47	25	45

Probable COVID-19 Associated Deaths by Age, Fresno

¹This number represents deaths with a registered death certificate and in a probable COVID-19 cases.

Probable COVID-19 Associated Deaths by Race/Ethnicity & Age, Fresno County

Race/Ethnicity ¹	Number of deaths ²	% of deaths under 50 years of age
Hispanic	66	12.1
White	77	2.6
Other/Unknown ³	43	9.3

¹ Based on Race/Ethnicity listed in CalREDIE. ²This number represents deaths with a registered death certificate and in a probable COVID-19 cases. ³Other/Unknown includes deaths with unknown Race/Ethnicity or Race/Ethnicity groups with <15 deaths.

Probable COVID-19 Associated Deaths by Gender & Age, Fresno County

	Number	% of deaths under 50
Gender ²	deaths ¹	years of age
Female	88	4.5
Male	95	10.5

¹This number represents deaths with a registered death certificate and in a probable COVID-19 cases. ² Based on Gender listed in CaIREDIE. Trans included in Gender they associated with. Other categories excluded due to low counts for confidentiality reasons. Unknowns excluded.





-All reported numbers are preliminary and subject to change based on further investigation-If the cause of death is known to be unrelated to COVID-19, the death would not be in the below

counts regardless positive status

COVID-19

Additional Epidemiology Surveillance Update: COVID-19 Deaths Fresno County, CA

Confirmed Deaths among Fully Vaccinated

Data from CDPH, conducted by matching Immunization records to Case records.

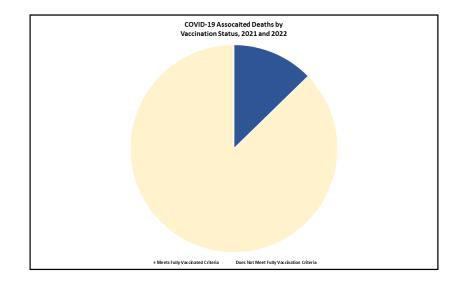
Fully vaccinated (Post-Vaccinated Case):

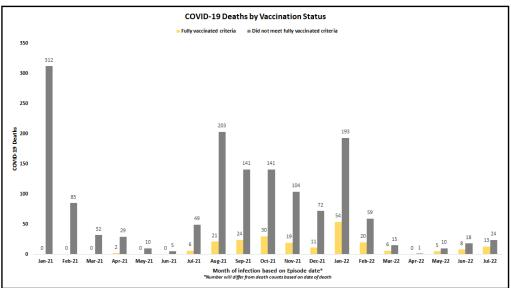
To be included in this list the following need to be true

• 1 dose in a 1 dose series (J&J) or 2 doses of 2 dose series (Moderna & Pfizer)

AND

• ≥14 days between final vaccination dose and estimated disease onset date (e. g. episode date)





For data on high risk co-morbidities potentially associated with COVID-19 please go to <u>CDC People with Certain</u> <u>Medical Condition Page</u> and the <u>CDC Data Page</u>



Department of Public Health | Epidemiology Program Updated 9/2/2022