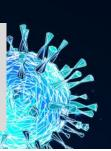


-All reported numbers are preliminary and subject to change based on further investigation-

If the cause of death is known to be unrelated to COVID-19, the death would not be in the below counts regardless positive status



## COVID-19

Additional Epidemiology
Surveillance Update: COVID-19
Deaths

Fresno County, CA

#### **Confirmed COVID-19 Associated Death**

Section 1 includes COVID-19 associated deaths among Confirmed cases (requires a COVID-19 PCR positive test).

# COVID-19 Associated Deaths Among Confirmed COVID-19 Cases by Age, Fresno County

AGE (years)	Number of deaths <sup>1</sup>	% of total COVID-19 deaths	% of 2020 COVID-19 deaths	% of 2021 COVID-19 deaths	% of 2022 COVID-19 deaths
0-19	4	0	0	0	0
20-29	29	1	1	1	1
30 - 39	79	3	2	4	2
40 - 49	175	6	5	7	4
50 - 59	350	12	11	13	11
60 - 69	619	22	20	24	18
70 - 79	703	25	24	23	29
80+	902	32	37	27	34

<sup>&</sup>lt;sup>1</sup>This number represents deaths with a registered death certificate and in a confirmed COVID-19 cases. A confirmed COVID-19 cases requires detection of SARS-CoV-2 RNA in a clinical specimen using a molecular amplification detection test.

#### COVID-19 Associated Deaths Among Confirmed COVID-19 Cases by Race/Ethnicity & Age, Fresno County

Race, Ethnicity & Age, Tresho county			
Number of deaths <sup>2</sup>	% of deaths under 50 years of age <sup>3</sup>		
268	11.2		
128	8.6		
1435	14.1		
940	3.3		
21	9.5		
31	12.9		
38	13.2		
	Number of deaths <sup>2</sup> 268 128 1435 940 21 31		

<sup>&</sup>lt;sup>1</sup> Based on Race/Ethnicity listed in CalREDIE. <sup>2</sup>This number represents deaths with a registered death certificate and in a confirmed COVID-19 cases. A confirmed COVID-19 cases requires detection of SARS-COV-2 RNA in a clinical specimen using a molecular amplification detection test. <sup>3</sup>Other/Unknown includes deaths with unknown Race/Ethnicity or Race/Ethnicity groups with <15 deaths. <sup>4</sup>Formula: Deaths in those under 50 / Total deaths \*100

#### COVID-19 Associated Deaths Among Confirmed COVID-19 Cases by Gender & Age, Fresno County

	Number	% of deaths
	of	under 50 years
Gender <sup>2</sup>	deaths1	of age <sup>3</sup>
Female	1227	8.6
Male	1618	11.2

<sup>1</sup>This number represents deaths with a registered death certificate and in a confirmed COVID-19 cases. A confirmed COVID-19 cases ac value of COVID-19 cases requires detection of SARS-COV-2 RNA in a clinical specimen using a molecular amplification detection test. <sup>2</sup> Based on Gender listed in CalREDIE. Trans included in Gender they associated with. Other categories excluded due to low counts for confidentiality reasons. Unknowns excluded. <sup>3</sup> Formula: Deaths in those under 50 / Total deaths \*100





#### -All reported numbers are preliminary and subject to change based on further investigation-

If the cause of death is known to be unrelated to COVID-19, the death would not be in the below counts regardless positive status



## COVID-19

Additional Epidemiology Surveillance Update: COVID-19 Deaths Fresno County, CA

#### **Probable COVID-19 Associated Death**

Section 2 includes Probable COVID-19 associted deaths: death in an Antigen positive case or COVID-19 listed on the Death Certificate with no confirmatory testing.

## Probable COVID-19 Associated Deaths by Age, Fresno County

country					
AGE (years)	Number of deaths <sup>1</sup>	% of total COVID-19 deaths	% of 2020 COVID-19 deaths	% of 2021 COVID-19 deaths	% of 2022 COVID-19 deaths
0-19	0	0	0	0	0
20-29	1	1	0	1	0
30 - 39	6	3	4	5	0
40 - 49	8	4	4	6	2
50 - 59	21	11	12	14	5
60 - 69	41	21	16	25	20
70 - 79	43	22	16	21	28
80+	74	38	48	26	46

<sup>&</sup>lt;sup>1</sup>This number represents deaths with a registered death certificate and in a probable COVID-19 cases.

# Probable COVID-19 Associated Deaths by Race/Ethnicity & Age, Fresno County

Race/Ethnicity <sup>1</sup>	Number of deaths <sup>2</sup>	% of deaths under 50 years of age
Hispanic	70	11.4
White	78	2.6
Other/Unknown <sup>3</sup>	46	10.9

<sup>&</sup>lt;sup>1</sup> Based on Race/Ethnicity listed in CalREDIE. <sup>2</sup>This number represents deaths with a registered death certificate and in a probable COVID-19 cases. <sup>3</sup>Other/Unknown includes deaths with unknown Race/Ethnicity or Race/Ethnicity groups with <15 deaths.

# Probable COVID-19 Associated Deaths by Gender & Age, Fresno County

	Number	% of deaths
	of	under 50
Gender <sup>2</sup>	deaths1	years of age
Female	92	4.3
Male	100	11.0

<sup>1</sup>This number represents deaths with a registered death certificate and in a probable COVID-19 cases. <sup>2</sup> Based on Gender listed in CalREDIE. Trans included in Gender they associated with. Other categories excluded due to low counts for confidentiality reasons. Unknowns excluded.





## COVID-19

Additional Epidemiology
Surveillance Update: COVID-19
Deaths

Fresno County, CA

#### **Confirmed Deaths among Fully Vaccinated**

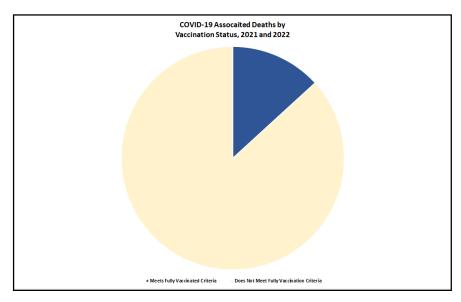
Data from CDPH, conducted by matching Immunization records to Case records.

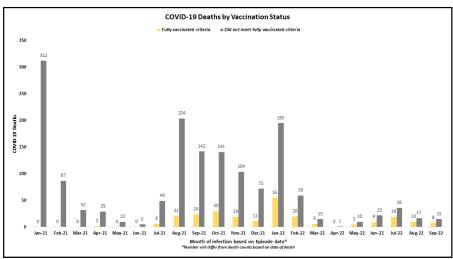
#### Fully vaccinated (Post-Vaccinated Case):

To be included in this list the following need to be true

- 1 dose in a 1 dose series (J&J) or 2 doses of 2 dose series (Moderna & Pfizer)

  AND
- ≥14 days between final vaccination dose and estimated disease onset date (e. g. episode date)





For data on high risk co-morbidities potentially associated with COVID-19 please go to CDC People with Certain

Medical Condition Page and the CDC Data Page

