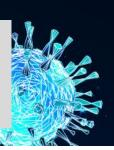


#### -All reported numbers are preliminary and subject to change based on further investigation-

If the cause of death is known to be unrelated to COVID-19, the death would not be in the below counts regardless positive status



## COVID-19

Additional Epidemiology
Surveillance Update: COVID-19
Deaths

Fresno County, CA

#### **Confirmed COVID-19 Associated Death**

Section 1 includes COVID-19 associated deaths among Confirmed cases (requires a COVID-19 PCR positive test).

## **COVID-19 Associated Deaths Among Confirmed COVID-19 Cases by Age, Fresno County**

AGE (years)	Number of deaths <sup>1</sup>	% of total COVID-19 deaths	% of 2020 COVID-19 deaths	% of 2021 COVID-19 deaths	% of 2022 COVID-19 deaths
0-19	4	0	0	0	0
20-29	29	1	1	1	1
30 - 39	80	3	2	4	2
40 - 49	179	6	5	7	4
50 - 59	357	12	11	13	10
60 - 69	632	21	20	24	18
70 - 79	728	25	24	23	28
80+	947	32	37	27	37

<sup>&</sup>lt;sup>1</sup>This number represents deaths with a registered death certificate and in a confirmed COVID-19 cases. A confirmed COVID-19 cases requires detection of SARS-CoV-2 RNA in a clinical specimen using a molecular amplification detection test.

#### COVID-19 Associated Deaths Among Confirmed COVID-19 Cases by Race/Ethnicity & Age, Fresno County

& Age, Fresho County				
Race/Ethnicity <sup>1</sup>	Number of deaths <sup>2</sup>	% of deaths under 50 years of age <sup>3</sup>		
Asian	276	10.9		
Black	130	9.2		
Hispanic	1465	14.1		
Native Americans	21	9.5		
White	986	3.1		
Multiple Races	31	12.9		
Other/Unknown <sup>4</sup>	47	10.6		

<sup>&</sup>lt;sup>1</sup> Based on Race/Ethnicity listed in CalREDIE. <sup>2</sup>This number represents deaths with a registered death certificate and in a confirmed COVID-19 cases. A confirmed COVID-19 cases requires detection of SARS-CoV-2 RNA in a clinical specimen using a molecular amplification detection test. <sup>3</sup>Other/Unknown includes deaths with unknown Race/Ethnicity or Race/Ethnicity groups with <15 deaths. <sup>4</sup> Formula: Deaths in those under 50 / Total deaths \*100

# COVID-19 Associated Deaths Among Confirmed COVID-19 Cases by Gender & Age, Fresno County

	Number of	% of deaths under
Gender <sup>2</sup>	deaths <sup>1</sup>	50 years of age <sup>3</sup>
Female	1273	8.5
Male	1667	11.0

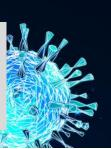
<sup>1</sup>This number represents deaths with a registered death certificate and in a confirmed COVID-19 cases. A confirmed COVID-19 cases requires detection of SARS-COV-2 RNA in a clinical specimen using a molecular amplification detection test. Based on Gender listed in CalREDIE. Trans included in Gender they associated with. Additional categories excluded due to low counts for confidentiality reasons. Unknowns excluded. Formula: Deaths in those under 50 / Total deaths \*100





#### -All reported numbers are preliminary and subject to change based on further investigation-

If the cause of death is known to be unrelated to COVID-19, the death would not be in the below counts regardless positive status



### COVID-19

Additional Epidemiology Surveillance Update: COVID-19 Deaths

Fresno County, CA

#### **Probable COVID-19 Associated Death**

Section 2 includes Probable COVID-19 associted deaths: death in an Antigen positive case or COVID-19 listed on the Death Certificate with no confirmatory testing.

#### Probable COVID-19 Associated Deaths by Age, Fresno County

	Number of	% of total COVID-19	% of 2020 COVID-19	% of 2021 COVID-19	% of 2022 COVID-19
AGE (years)	deaths <sup>1</sup>	deaths	deaths	deaths	deaths
0-19	0	0	0	0	0
20-29	1	0	0	1	0
30 - 39	6	3	4	5	0
40 - 49	9	4	4	6	3
50 - 59	21	10	12	14	4
60 - 69	43	21	16	25	19
70 - 79	47	23	16	21	28
80+	80	39	48	26	46

 $<sup>^{1}</sup>$  This number represents deaths with a registered death certificate and in a probable COVID-19 cases.

# Probable COVID-19 Associated Deaths by Race/Ethnicity & Age, Fresno County

	<u> </u>	•
Race/Ethnicity <sup>1</sup>	Number of deaths <sup>2</sup>	% of deaths under 50 years of age
Hispanic	72	11.1
White	87	2.3
Other/Unknown <sup>3</sup>	48	12.5

<sup>&</sup>lt;sup>1</sup> Based on Race/Ethnicity listed in CalREDIE. <sup>2</sup>This number represents deaths with a registered death certificate and in a probable COVID-19 cases. <sup>3</sup>Other/Unknown includes deaths with unknown Race/Ethnicity or Race/Ethnicity groups with <15 deaths.

# Probable COVID-19 Associated Deaths by Gender & Age, Fresno County

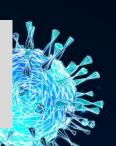
	Number of	% of deaths under 50 years
Gender <sup>2</sup>	deaths <sup>1</sup>	of age
Female	99	4.0
Male	106	11.3

<sup>&</sup>lt;sup>1</sup>This number represents deaths with a registered death certificate and in a probable COVID-19 cases.



<sup>&</sup>lt;sup>2</sup> Based on Gender listed in CalREDIE. Trans included in Gender they associated with. Other categories excluded due to low counts for confidentiality reasons. Unknowns excluded.





## COVID-19

Additional Epidemiology Surveillance Update: COVID-19 Deaths Fresno County, CA

#### **Confirmed Deaths among Fully Vaccinated**

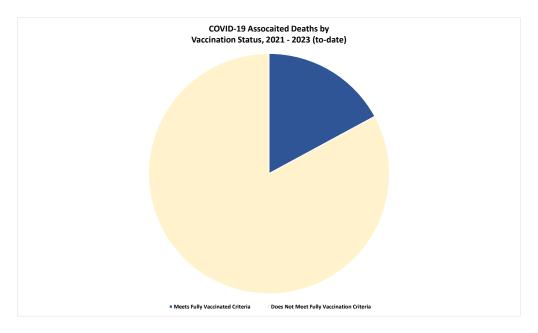
Data from CDPH, conducted by matching Immunization records to Case records.

#### Fully vaccinated (Post-Vaccinated Case):

To be included in this list the following need to be true

- 1 dose in a 1 dose series (J&J) or 2 doses of 2 dose series (Moderna & Pfizer)

  AND
- ≥14 days between final vaccination dose and estimated disease onset date (e. g. episode date)



For data on high risk co-morbidities potentially associated with COVID-19 please go to <a href="CDC People with Certain">CDC People with Certain</a>
<a href="Medical Condition Page">Medical Condition Page</a> and the <a href="CDC Data Page">CDC Data Page</a>

