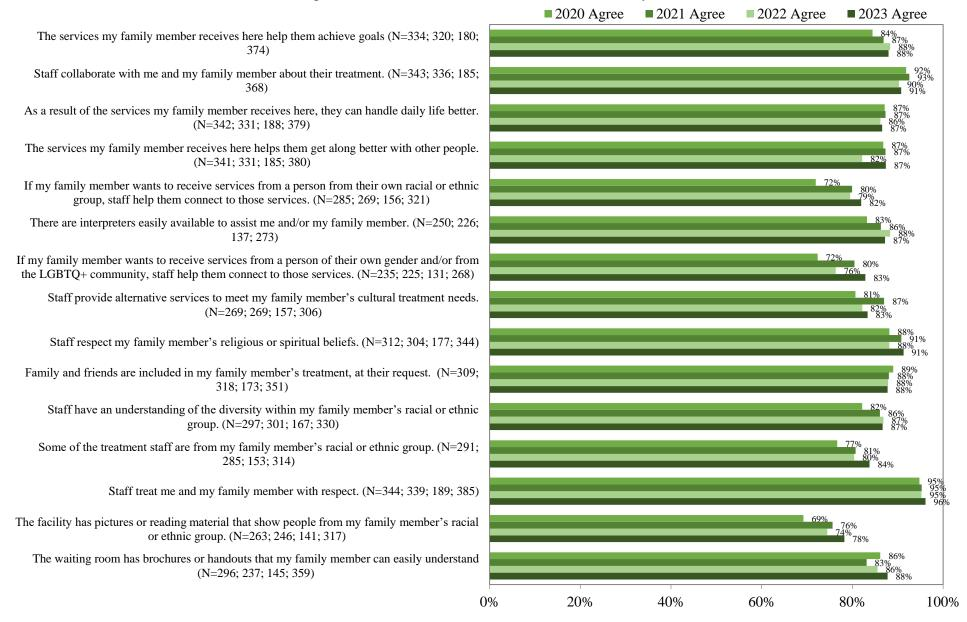
Family/Caregiver Cultural Humility Survey

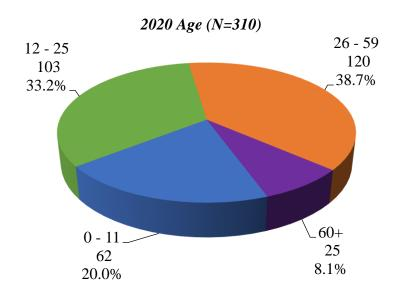
Comparison Between 2020, 2021, 2022 and 2023 Survey Results

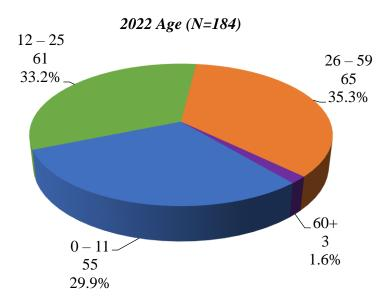


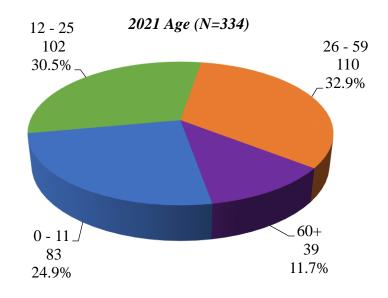
Page 1 of 9 5/25/2023

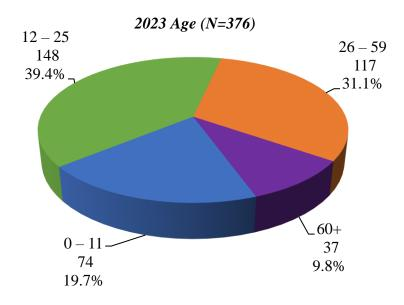
Family/Caregiver Cultural Humility Survey

Comparison Between 2020, 2021, 2022 and 2023 Survey Results









Page 2 of 9 5/25/2023

Family/Caregiver Cultural Humility Survey

Comparison Between 2020, 2021, 2022 and 2023 Survey Results

2020 Race/Ethnicity (N=334)

Native Hawaiian or Other Hispanic/Latino Pacific Islander 199 59.6% _ 0.3% White 64 19.2% Other 10 3.0% American Indian or Alaskan Asian_ Black **Native**

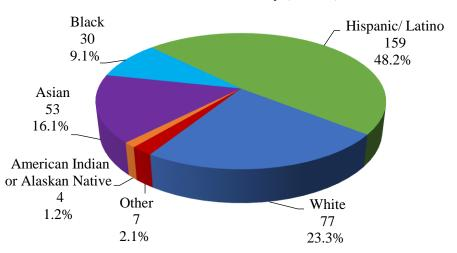
26

7.8%

8

2.4%

2021 Race/Ethnicity (N=330)

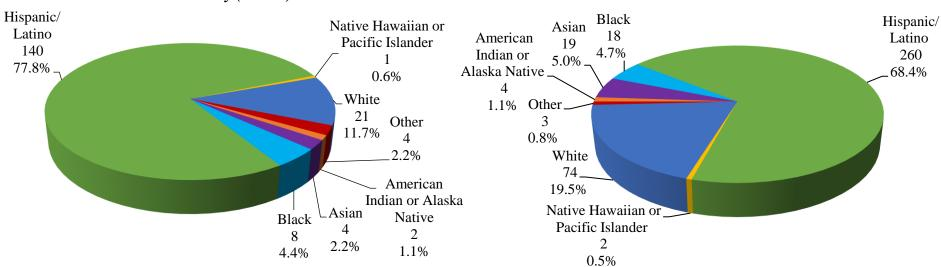


2023 *Race/Ethnicity* (*N*=380)

2022 *Race/Ethnicity* (*N*=180)

26

7.8%

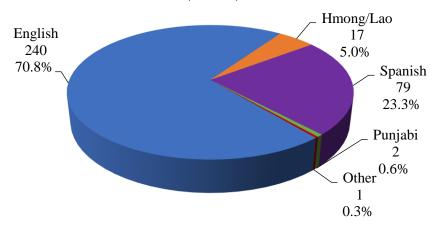


Page 3 of 9 5/25/2023

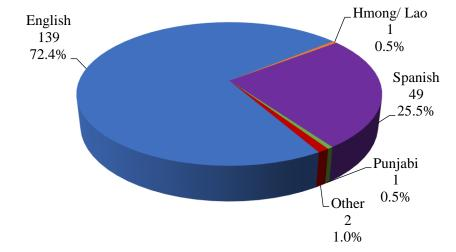
Family/Caregiver Cultural Humility Survey

Comparison Between 2020, 2021, 2022 and 2023 Survey Results

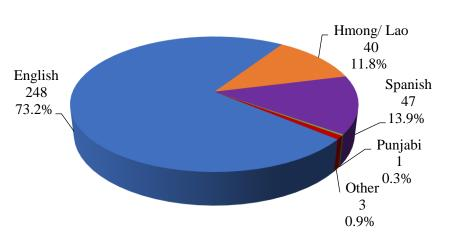
2020 Primary Language Spoken at home (N=339)



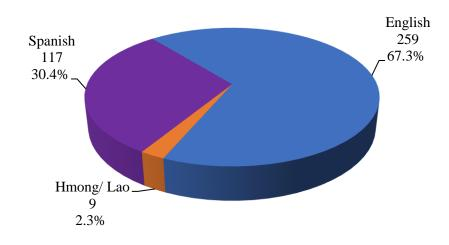
2022 Primary Language Spoken at home (N=192)



2021 Primary Language Spoken at home (N=339)



2023 Primary Language Spoken at home (N=385)

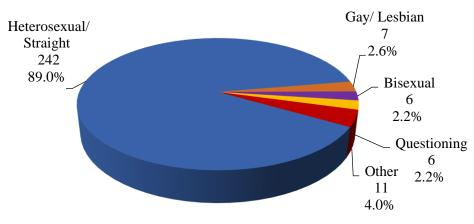


Page 4 of 9 5/25/2023

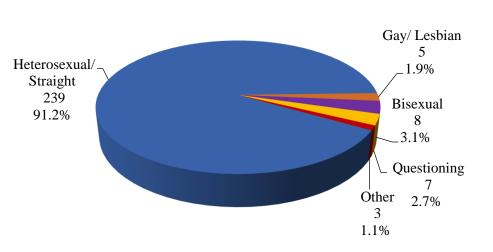
Family/Caregiver Cultural Humility Survey

Comparison Between 2020, 2021, 2022 and 2023 Survey Results

2020 Sexual Orientation (N=272)

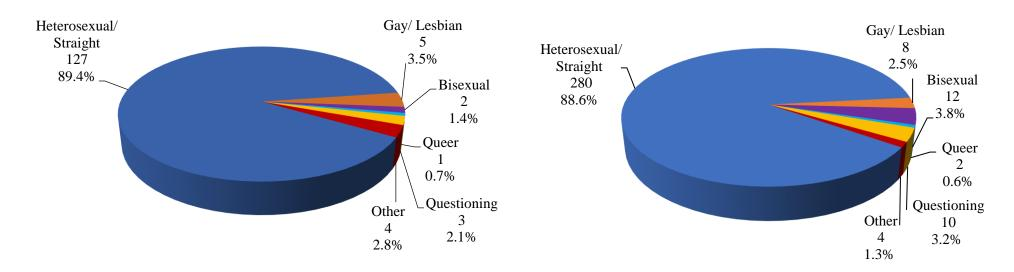


2021 Sexual Orientation (N=262)



2022 Sexual Orientation (N=142)

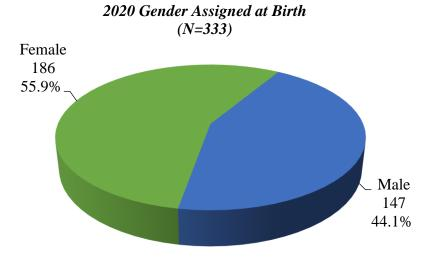
2023 Sexual Orientation (N=316)

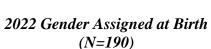


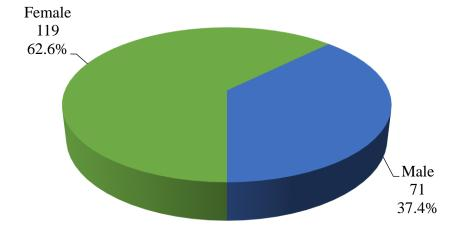
Page 5 of 9 5/25/2023

Family/Caregiver Cultural Humility Survey

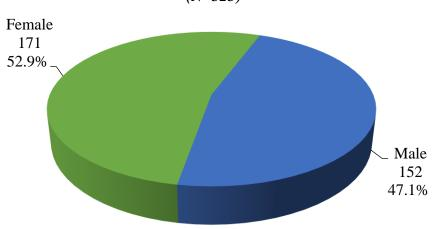
Comparison Between 2020, 2021, 2022 and 2023 Survey Results

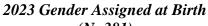


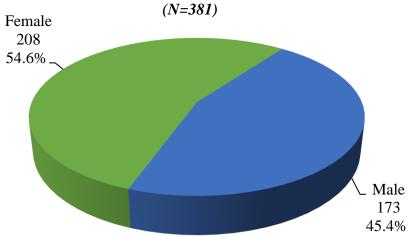




2021 Gender Assigned at Birth (N=323)



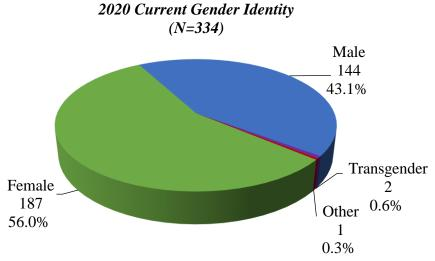


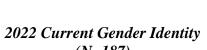


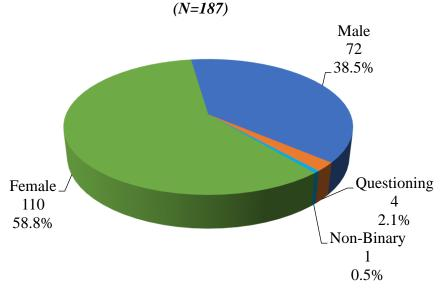
Page 6 of 9 5/25/2023

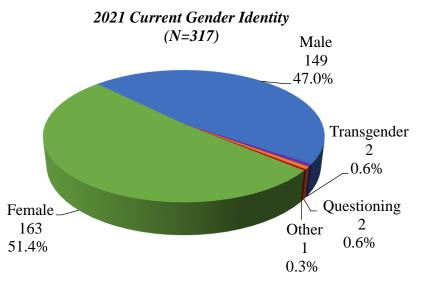
Family/Caregiver Cultural Humility Survey

Comparison Between 2020, 2021, 2022 and 2023 Survey Results

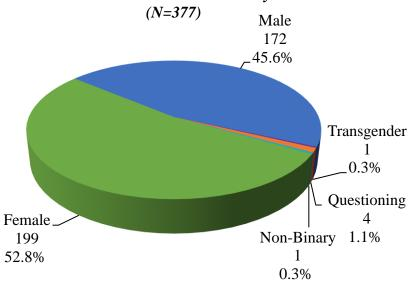








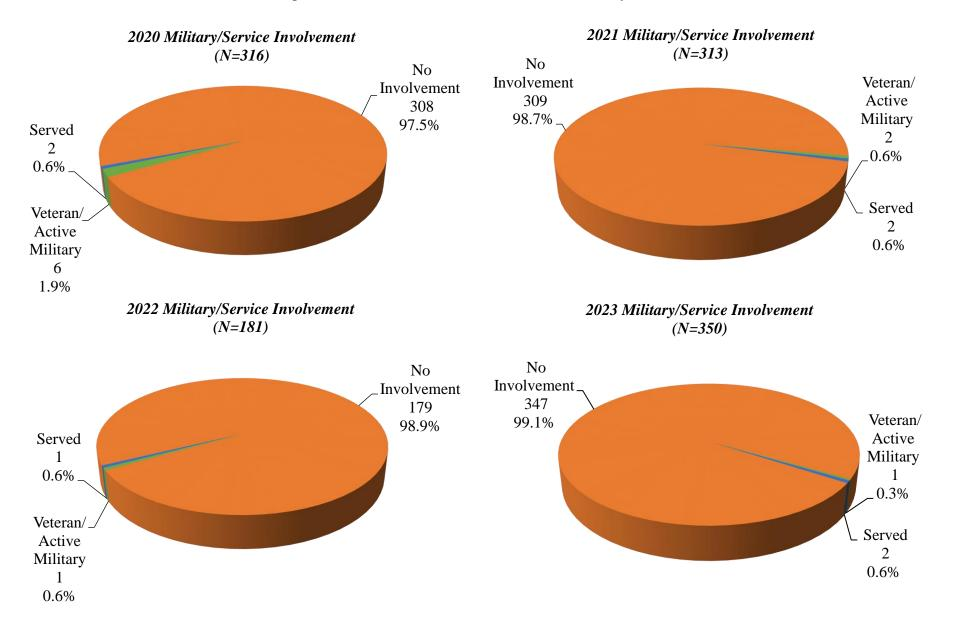




Page 7 of 9 5/25/2023

Family/Caregiver Cultural Humility Survey

Comparison Between 2020, 2021, 2022 and 2023 Survey Results

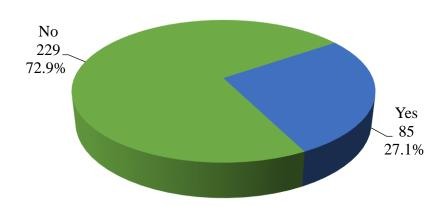


Page 8 of 9 5/25/2023

Family/Caregiver Cultural Humility Survey

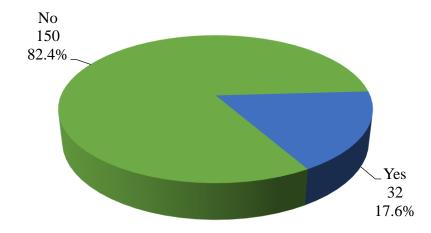
Comparison Between 2020, 2021, 2022 and 2023 Survey Results

2020 Does your family member have a disability? (N=314)

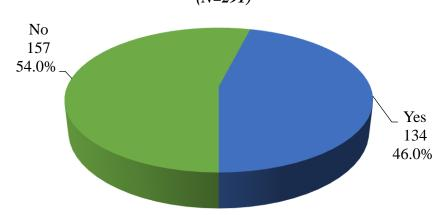


2022 Does your family member have a disability?

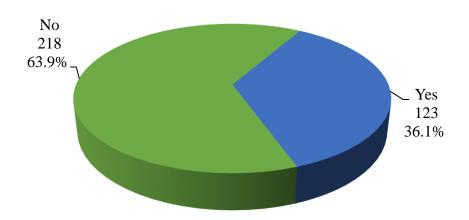
(N=182)



2021 Does your family member have a disability? (N=291)



2023 Does your family member have a disability? (N=341)



Page 9 of 9 5/25/2023